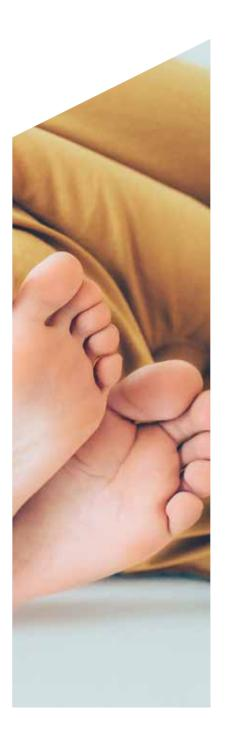
## Apeer

### MORE THAN A DOOR





APEER MORE THAN A DOOR



Our doors are chosen by homeowners who appreciate exceptional craftsmanship, timeless elegance and built-to-last quality. They quickly discover that all this good stuff means plenty more.

A quieter, warmer and stylish home. A more relaxed, peaceful and secure life. APEER MORE THAN A DOOR

#### CONTENTS

06-11 Energy efficiency benefits

12-19 Security features20-27 Colour choices

#### TRADITIONAL DOORS

30-55 Traditional Collection

46-50 Accessible Doors

52-53 Stable Doors

54-55 French Doors

56-59 Rose Gold Collection

#### CONTEMPORARY DOORS

60-73 Contemporary Collection


74-81 Silka Collection

82-87 Modo Collection


88-89 Coloro Collection

#### ACCESSORIES

90-109 Door Furniture Styles110 Threshold Options111 Backing Glass Options



6 | APEER | ENERGY EFFICIENCY






#### Quiet storms and cosy toes.

Close our doors and the world outside disappears. Triple glazing keeps the noise down, while virtually airtight seals keep the heat in. No thrum from lashing rain or whistling, swirling wind. Door closed. Coat off. Now you're home.

8 | APEER | ENERGY EFFICIENCY MORE THAN A DOOR | 9

Our doors are at their best when the weather is at its worst.

For all you know, it could be blowing a gale outside, lashing rain or hailstones. Maybe all three at once. But you can't hear the wind's howl or feel the temperature drop. That's because you have an Apeer front door. Triple glazed, double rebated and twice the thickness of most others, it effortlessly keeps mother nature's wildest tantrums at bay.



#### VIRTUALLY AIRTIGHT

Our double sealed rebate is virtually airtight by creating an internal secondary seal.





Along with our 70mm super-strong, highly insulating polyurethane core, glass elements are triple glazed for extra insulation. We can even gas-fill them for improved thermal performance.


EXTRA INSULATION



Having one of the world's most energy efficient doors is a smart decision for wise heads. But it's the way it repels the blatter of rain and silences the wind's howl that warms the heart. Fingers and toes too.







10 | APEER | ENERGY EFFICIENCY




#### Good for the planet. Even better for your wallet.

Sealing heat in while keeping cold out, they are **A-Rated** by independent testers and far exceed the industry benchmark. By keeping more heat in your home, you'll keep more cash in your wallet.





12 | APEER | SECURITY FEATURES





#### You're in safe hands.

We've thought of everything that can go wrong with your door. Then made sure it won't. From police-approved locks to rhino-resistant frames, you're in safe hands.


14 | APEER | SECURITY FEATURES

#### A great night's sleep.

Rest easy - our doors are as secure as they come. Good to know, whether you're tucked up at home or away for the night.

Every Apeer door comes with a multi-point locking system as well as a super-strong, highly insulating polyurethane core that far exceeds all Police-approved security standards.





16 | APEER | SECURITY FEATURES

## Strength from within.

Inside every Apeer 70mm door there's a superstrong steel and metal reinforcing that forms part of the highly insulating polyurethane core. And with a vertical steel bar running top to bottom along the inside edge, our doors far exceed Police-approved security standards.



Extremely strong vertical steel reinforcing bar adds rigidity and security.






Super-strong, metal reinforced, highly insulating polyurethane core.



18 | APEER | SECURITY FEATURES MORE THAN A DOOR | 19



#### We've got your back. And your front.

Install an Apeer door and you'll have the weight of our entire design team and security specialists protecting you and your home from intruders. Our doors comfortably exceed all industry standard impact and cut-through tests.

Secured by Design doors must be ordered with laminated glass.











Toughened, triple glazing housed in reinforced mouldings with the optional extra of laminate glass for optimum security.



Extremely strong vertical steel reinforcing bar in our doors adds rigidity and security.



A strong coupling bar adds strength and stability.



Multi-point Yale locking system features two rollers, three hooks, two deadbolts and a latch. It secures the door from top to bottom.




Hardened steel hinge bolts make it virtually impossible to force open our doors or lift them off their hinges.



Police-approved lock cylinders are anti-drill, anti-bump, anti-pick and anti-snap.







## Doors with a unique personality and character: yours.

Your front door is the focal point of your home's façade. But it's more than just an entrance. It speaks to the world on your behalf. It reflects your personality and stands for the same things you do. If that's impeccable taste, craftsmanship and protecting your family from mother nature's tantrums you've come to the right place. And if it's also about standing out from the crowd, our standard colour choices or colour matching options are right up your street.

Perfectly yours. You pick the colour, we match it.















#### LOVE ELEPHANTS?

We can colour match to your favourite animal - even if it's an elephant.

Express your individuality with a virtually infinite combination of door styles, colours, glazing and accessories. Our manufacturing process enables you to match your door to most colours. Simply bring along a RAL or BS colour reference and we'll match it.

Metallic Colours are not available. There is an extra charge for Premium and RAL/BS colours. We may not be able to match all RAL/BS colours.

#### Effortless, paint-less maintenance.

Check out our standard and premium colour palettes.


#### LOW MAINTENANCE

We don't brush on our paint. It's sprayed, bonded and sealed onto each door, meaning it won't crack, peel or flake. Ever.

Metallic Colours are not available. There is an extra charge for Premium and RAL/BS colours. We may not be able to match all RAL/BS colours.

Agate Grey is part of our standard colour range.





Free with every
Apeer door:
an extra day's holiday
each year.

Apeer doors come in an infinite range of colours. If one of our 27 hues isn't exactly what you're looking for, give us a RAL or BS code and we'll try our best to match it. We can even give you different colours for the external and internal sides.

And that's not even the best bit. Although our doors look like natural wood, they're made from a robust composite material. The colour is hard-wearing and low maintenance so you'll never have to strip, sand or paint them. Ever. Meaning you get extra time off each year - that rare sunny day you'd normally spend refurbishing your flaky, peeling door.

28 | APEER MORE THAN A DOOR | 29

Doors that sound as good as they look.

The solid 'thwump' when you close an Apeer door sounds like no other. It's a signal of its superior construction, reinforced frame and virtually airtight seals. 'Thwump' - it's short for great looks, safer homes and cosy nights in by the fire.







Apeer may come in two formats but the principles behind each remain the same. Whether you choose the 70mm thick double rebate seal, or the ingenuity of the 44mm thick single rebate seal, both perform exceptionally well in terms of energy efficiency, security and appearance.


\*Cutout shows Apeer 70mm on left and Apeer 44mm on right. The door codes featured in the brochure refer to Apeer 70mm door range.

#### Apeer 70mm Door Construction:

70mm super-strong, highly insulating polyurethane core. High strength, expanded steel and metal reinforcing. Double rebate draft seal with GRP inner frame. Handmade, triple glazed decorative units. Double steel hinge bolts and lifelike grain.

#### Apeer 44mm Door Construction:

44mm super-strong, highly insulating polyurethane core. Double glazed Q seal warm edge super spacer system. Timber frame effect raised mouldings. Flush fit and lifelike grain.




# TRADITIONAL COLLECTION

Elegantly timeless, the Apeer Traditional Collection is designed to enhance homes with traditional good looks.


Rowton

Door APM2, Glass BO508\* Shown in Black



Dunluce


Door APA1, Glass LO64\* Shown in Agate Grey



Every effort has been made to reproduce the colour of our Apeer doors and the coloured film in the decorative glass designs. However, printing constraints will give rise to some colour deviation. All Apeer 70mm doors are triple glazed as standard. Please note the grain on the GRP Apeer door does not replicate the grain on the frames as it is a PVC foil. Sidelight and toplight designs will depend on sidelight and toplight final sizes and may vary from design shown. Coloured film in glass designs is not an exact match to the door colour.


## Portland

Door APL2, Glass BO510\* Shown in Porcelain Blue



Hanwell

Door APY2, Glass FT14\* Shown in Anthracite Grey



Every effort has been made to reproduce the colour of our Apeer doors and the coloured film in the decorative glass designs. However, printing constraints will give rise to some colour deviation. All Apeer 70mm doors are triple glazed as standard. Please note the grain on the GRP Apeer door does not replicate the grain on the frames as it is a PVC foil. Sidelight and toplight designs will depend on sidelight and toplight final sizes and may vary from design shown. Coloured film in glass designs is not an exact match to the door colour.

Rowton

Door APM2, Glass BO508\* Shown in Anthracite Grey

## Portland

Door APL2, Glass LF515\* Shown in Black





Every effort has been made to reproduce the colour of our Apeer doors and the coloured film in the decorative glass designs. However, printing constraints will give rise to some colour deviation. All Apeer 70mm doors are triple glazed as standard. Please note the grain on the GRP Apeer door does not replicate the grain on the frames as it is a PVC foil. Sidelight and toplight designs will depend on sidelight and toplight final sizes and may vary from design shown. Coloured film in glass designs is not an exact match to the door colour.

## Lambton

Door APS2, Glass B07\* Shown in Rosewood



Dunluce

Door APA1, Glass FT35\* Shown in Black



Every effort has been made to reproduce the colour of our Apeer doors and the coloured film in the decorative glass designs. However, printing constraints will give rise to some colour deviation. All Apeer 70mm doors are triple glazed as standard. Please note the grain on the GRP Apeer door does not replicate the grain on the frames as it is a PVC foil. Sidelight and toplight designs will depend on sidelight and toplight final sizes and may vary from design shown. Coloured film in glass designs is not an exact match to the door colour.

### Hanwell

Door APY2, Glass FT14\* Shown in Steel Blue

## Portland

Door APL2, Glass TP1\* Shown in Heather Violet Pink (RAL 4003)



The pink film used in the glass design has

The pink film used in the glass design has a sparkle finish as shown above.

Every effort has been made to reproduce the colour of our Apeer doors and the coloured film in the decorative glass designs. However, printing constraints will give rise to some colour deviation. All Apeer 70mm doors are triple glazed as standard. Please note the grain on the GRP Apeer door does not replicate the grain on the frames as it is a PVC foil. Sidelight and toplight designs will depend on sidelight and toplight final sizes and may vary from design shown. Coloured film in glass designs is not an exact match to the door colour.


42 | APEER | TRADITIONAL COLLECTION MORE THAN A DOOR | 43

## Dunluce

Door APA2, Glass BO500\* Shown in Dark Red

## Dunrobin

Door APP4, Glass FT50 on clear glass, Sidelight Glass SB27, Shown in Black





Every effort has been made to reproduce the colour of our Apeer doors and the coloured film in the decorative glass designs. However, printing constraints will give rise to some colour deviation. All Apeer 70mm doors are triple glazed as standard. Please note the grain on the GRP Apeer door does not replicate the grain on the frames as it is a PVC foil. Sidelight and toplight designs will depend on sidelight and toplight final sizes and may vary from design shown. Coloured film in glass designs is not an exact match to the door colour.

## Portland

Door APL2, Glass LF517\* Shown in Rosewood

## Longthorpe

Perfect as back door Door APG3, shown with Minster glass Shown in White





# ACCESSIBLE DOORS

Wider than our standard doors, our accessible range allows ample room for wheelchairs, walking aids and many battery-powered mobility scooters.



#### Banwell

Available in extra wide up to 1087mm

Door ACDA3, Glass RG18 Shown in Black



#### Ultion Accessibility Smart Lock

Our new, highly secure, automatic lock is operated easily from your phone and from a wall mounted keypad. You can set to lock and unlock at the touch of a button. It's even compatible with Apple Siri and Amazon Alexa.

For more details visit: www.ultion.co.uk/review/apeer

Available in colours: Black, Rose Gold, Chrome & Gold.











The Ultion Smart Lock is available with the Aspire Door Handle on the inside and outside of the door.

#### Banwell

Available in extra wide up to 1087mm

Door ACDA3, Glass RG18 Shown in Orchid Pink



#### Witton

Available in extra wide up to 1087mm

Door ACDM2, Glass RG21 Shown in Chartwell Green



**Traditional Door Styles** 



**Dunluce** APA / MOA



**Longthorpe** (Glass FT31) APG / MOG



Portland (Glass LF515) APL / MOL



Chester (Glass FT29) APC / MOC



Hanwell (Glass BO500) APY / MOY



**Lambton** (Glass B07) APS / MOS



Rowton (Glass LF549) APM / MOM



Wardour (Glass LF545) APT / MOT



**Dunrobin** (Glass FT50) APP4 / MOP4



Banwell ACDA



Witton (Clear Glass)

52 | APEER | TRADITIONAL COLLECTION MORE THAN A DOOR | 53





## STABLE DOORS

Perfect for lazy summer days and fresh frosty mornings, stable doors keep pets and children secure while letting air circulate and sunlight stream in. They also add a touch of rustic charm to any home.



Every effort has been made to reproduce the colour of our Apeer doors and the coloured film in the decorative glass designs. However, printing constraints will give rise to some colour deviation. All Apeer 70mm doors are triple glazed as standard. Please note the grain on the GRP Apeer door does not replicate the grain on the frames as it is a PVC foil. Glass designs shown in sidelights may vary depending on sidelight width. Coloured film in glass designs is not an exact match to the door colour. Stable doors are not suitable for extremely exposed locations.

#### Hanwell Stable

Door APY4, Glass BO500\* Shown in Cream



#### Dunluce French

Door APY2, Glass BO500\* Shown in Black



# FRENCH DOORS

Our double doors make a grand entrance. They not only give the front of your home scale and stature, they feature all the robust safety benefits of our single doors. And with a double rebate and triple glazing as standard, they are equally energy efficient.





56 | APEER MORE THAN A DOOR | 57





## ROSE GOLD COLLECTION

Distinctively different and fabulously ontrend, the door furniture and glass designs in our Rose Gold Collection are an exquisite expression of individuality. The Collection has been created to complement the Sweet door furniture range and our pink door shades, but also allows you a bolder choice when paired with creams and pastel colours.

Rowton APM2\* Glass GR1 Shown in Light Pink (RAL 3015)

The glass has been designed by our inhouse glass designers specifically for this collection and any imprints on the film are a natural part of the handcrafted process.

Every effort has been made to reproduce the colour of our Apeer doors and the coloured film in the decorative glass designs. However, printing constraints will give rise to some colour deviation. Please note the grain on the GRP Apeer door does not replicate the grain on the frame as it is a PVC foil. Glass designs shown in sidelights may vary depending on sidelight width. Coloured film in glass designs is not an exact match to the door colour. Sidelights and toplights for TP glass designs are only available as triple glazed units. Rose Gold designs shown with Antique grey lead.

58 | APEER MORE THAN A DOOR | 59



#### ROSE GOLD GLASS DESIGN ACCENTS

Our designers have created a beautiful collection of window accent tints to complement our Rose Gold Collection door furniture. Available in traditional or avantgarde shape and bevel combinations, the accent tints also come in a flat matt or mirrored chrome finish.



Portland APL2 Glass GR2\* Shown in Antique Pink (RAL 3014)



60 | APEER | CONTEMPORARY COLLECTION



# CONTEMPORARY COLLECTION

Clean, fresh lines and polished angular details make our Contemporary collection perfect for cutting edge homes and forward-thinking owners.

62 | APEER | CONTEMPORARY COLLECTION MORE THAN A DOOR | 63


Mawes

Door APTS2, Glass BO500\* Shown in Black



Door APTSO, Sidelight Glass SB120\* Shown in Telemagenta (RAL 4010)





Every effort has been made to reproduce the colour of our Apeer doors and the coloured film in the decorative glass designs. However, printing constraints will give rise to some colour deviation. All Apeer 70mm doors are triple glazed as standard. Please note the grain on the GRP Apeer door does not replicate the grain on the frames as it is a PVC foil. Glass designs shown in sidelights may vary depending on sidelight width. Coloured film in glass designs is not an exact match to the door colour.





Every effort has been made to reproduce the colour of our Apeer doors and the coloured film in the decorative glass designs. However, printing constraints will give rise to some colour deviation. All Apeer 70mm doors are triple glazed as standard. Please note the grain on the GRP Apeer door does not replicate the grain on the frames as it is a PVC foil. Glass designs shown in sidelights may vary depending on sidelight width. Coloured film in glass designs is not an exact match to the door colour. The glass has been designed by our inhouse glass designers specifically for this collection and any imprints on the film are a natural part of the handcrafted process.

66 | APEER | CONTEMPORARY COLLECTION MORE THAN A DOOR | 66


## Mortham

Door APTSO, Sidelight Glass SB27 Shown in Anthracite Grey



Dalston

Door APTS12, Glass FT50, Sidelight Glass SB27, Shown in Black




68 | APEER | CONTEMPORARY COLLECTION

Door APTS33, Glass SB27 Shown in Anthracite Grey




Beetham

Door APTS6, Glass SB27 Shown in Dark Green




Every effort has been made to reproduce the colour of our Apeer doors and the coloured film in the decorative glass designs. However, printing constraints will give rise to some colour deviation. All Apeer 70mm doors are triple glazed as standard. Please note the grain on the GRP Apeer door does not replicate the grain on the frames as it is a PVC foil. Glass designs shown in sidelights may vary depending on sidelight width. Coloured film in glass designs is not an exact match to the door colour.

Door APTS33, Glass SB27 Shown in Anthracite Grey



Fraser

Door APTS16, Glass RG21, Sidelight Glass SB27, Shown in White



Every effort has been made to reproduce the colour of our Apeer doors and the coloured film in the decorative glass designs. However, printing constraints will give rise to some colour deviation. All Apeer 70mm doors are triple glazed as standard. Please note the grain on the GRP Apeer door does not replicate the grain on the frames as it is a PVC foil. Glass designs shown in sidelights may vary depending on sidelight width. Coloured film in glass designs is not an exact match to the door colour.

# Bickleigh

Door APTS25, Glass SB27 Shown in Light Grey



# some colour deviation. All Apeer 70mm doors are triple glazed as standard. Please note the grain on the GRP Apeer door does not replicate the grain on the frames as it is a PVC foil. Glass designs shown in sidelights may vary depending on sidelight width. Coloured film in glass designs is not an exact match to the door colour.

#### **Contemporary Door Styles**





Mawes (Glass RG46) APTS2



(Glass SB27) APTS4



Allington (Glass FT45) APTS5



(Glass RG18) APTS6



**Bewley** (Glass SB16) APTS10



(Glass SB20) APTS11



**Dalston** (Glass SB27) APTS12



Brodie (Glass SB18) APTS13



Fraser

(Glass RG21) APTS16 (Clear Glass) APTS17



(Glass SB27) APTS18



Kingsgate (Glass RG1) APTS20



Linstock (Glass Dia. Lead) APTS21





Haddon (Glass SB26) APTS23



Wingfield (Glass FT55) APTS24



Bickleigh (Glass RG23) APTS25



Howgill

(Glass RG17) APTS19

Compton (Glass RG53) APTS26



Lyndford (Glass RG20) APTS28



Lulworth (Glass RG56) APTS29



Harewood (Glass RG34) APTS30 (Glass SB26) APTS31



Clifden (Glass RG23) APTS32



(Glass SB26)



**Leslie** (Glass SB27) APTS34



Calshot (Glass FT43)



Netley (Glass FT82) APTS36



Croft (Glass FT81) APTS37



# SILKA COLLECTION

Our designers have created a sleek and effortlessly luxurious range that makes a stylish statement. The surface of Silka has a unique, smooth texture that sets the range apart from any other.

76 | APEER | SILKA COLLECTION

Wilton

Door SFG7 - Glass Trim, Glass SB27 Shown in Black with Lines



Door SFG7 - Glass Trim, Glass SB27 Shown in Anthracite Grey





Every effort has been made to reproduce the colour of our Apeer doors and the coloured film in the decorative glass designs.

However, printing constraints will give rise to some colour deviation. All Apeer 70mm doors are triple glazed as standard. Glass designs shown in sidelights may vary depending on sidelight width. Coloured film in glass designs is not an exact match to the door colour.

78 | APEER | SILKA COLLECTION MORE THAN A DOOR | 79



#### WAIST HIGH LOCK SYSTEM

Shown (left) with round escutcheon plate and 1200mm bar pull handle.

### WAIST HIGH LOCK SYSTEM

Shown (right) with round escutcheon plate and Karcher lever handle.



#### INTERNAL GLAZING FINISH

All-glass glazing trims are finished with stainless steel trims on the inside.



#### CONTEMPORARY FRAME

The Silka Collection is manufactured with a chamfered frame.



#### HINGE OPTIONS

All Silka doors are available with a choice of two hinges:

Flag Hinges

Butt Hinges



### HANDLE OPTIONS

You can mix and match your handle choices meaning that you can have a different handle on the outside and inside of your door.

External view: Anthracite Grey shown with round escutcheon plate and 1200mm bar handle on the outside.

Internal view: Light Grey shown with round escutcheon plate and Karcher lever handle.





#### FINGER PULL HANDLE

Finger pull handle and round escutcheon plate (thumbturn available).







80 | APEER | SILKA COLLECTION MORE THAN A DOOR | 81

#### SILKA COLOUR RANGE

The Silka finish suits specific colours, highlighted below.



#### DOOR FRAME COLOURS

Silka door frames are available in Anthracite grey, Light grey, Black and White.

#### Silka Door Styles

(All shown with Glass design SB27. SB27 clear visible border is 25mm)













Goodrich SFG0

Goodrich SFG0 - With Lines

Wigmore SFG1

Caldwall

Caldwall SFG2 - With Lines







Sutton SFG4



Ashton





SFG6



Wilton



Wilton SFG7 - With Lines



Hopton



Hopton SFG8 - With Lines

82 | APEER | MODO COLLECTION



# MODO COLLECTION

The very latest international design trends influence our cutting edge Modo Collection.

84 | APEER | MODO COLLECTION

# Somerton


Door AMD2, Glass ST61, Sidelight Glass SB27 Shown in Anthracite Grey



# ansang f

Elsdon

Door AMD5, Glass SR30, Sidelight Glass SB27 Shown in Anthracite Grey



Please note 'Tea staining' on stainless steel components is common and is caused by the oxidisation of surface contaminants on stainless steel. It is not an indication of quality and does not affect the structural integrity or the longevity of the material and periodic cleaning of the stainless steel trims will reduce the likelihood of tea staining.

86 | APEER | MODO COLLECTION MORE THAN A DOOR | 87



#### **Modo Door Styles**



Kylemore (Glass FT60) AMD1



Somerton (Glass ST61) AMD2



Astwell (Glass SB40) AMD3



**Dilston** (Glass FT66) AMD4



Elsdon (Glass SR30) AMD5







Crom (Glass FT72) AMD8



Oakham (Glass ST61) AMD9



Skipsea (Glass FT66) AMD10



**Danby** (Glass SB35) AMD6

Cashel (Glass FT66) AMD11



**Lismore** (Glass FT66) AMD12



Halton (Glass SB26) AMD20




Gosford (Glass SB26) AMD21


88 | APEER | COLORO COLLECTION

Sidelight Glass SB27 Shown in Black

# COLORO COLLECTION

Glossy. Glassy. Classy. Our Coloro Collection offers polished performance.





# ACCESSORIES

Designed with care and crafted to last, our accessories have been created to complement our door collections. From traditional rustic metalwork to high-end polished chrome, you don't have to look further than the next few pages to complete your Apeer door.

## PREMIUM

# Aspire Door Furniture

Aspire Handle and Letterplate are available in 2 colours: Chrome & Satin Silver. Doctors Knocker only available in Chrome.

Door Handle with Escutcheon Plate Shown in Chrome





See page 32

The Aspire furniture range is perfectly complemented by the Architectural Push-in Letterplate shown below in Chrome





Doctors Knocker only available in Chrome as shown



94 | APEER MORE THAN A DOOR | 95

### PREMIUM

# Architectural Door Furniture

Architectural Door Furniture is available in 2 colours: Chrome & Satin Silver

Door Handle shown in Chrome





See page 42

Door Knocker and Push-in Letterplate both shown in Chrome





## PREMIUM

## Heritage Door Furniture

Our Heritage range has been designed with curved corners on the handle and letterplate to suit a more traditional style.

Heritage Door Furniture is available in 2 colours: Chrome & Satin Silver







See page 33







Push-in Letterplate Shown in Chrome

Door Pull Showin in Satin Silver

Door Handle Shown in Chrome

## PREMIUM

# Sweet Door Furniture

Sweet Door Furniture is available in 5 colours: Rose Gold, Chrome, Black, Satin Silver and Gold.

Door Knocker shown in Rose Gold






See page 56

Letterplate and Numeral shown in Rose Gold





Door Handle shown in Rose Gold



98 | APEER | ACCESSORIES MORE THAN A DOOR | 99

## PREMIUM

# Forged Black Door Furniture

Monkey Tail Door Handle





See page 34





PREMIUM

Pewter Door Furniture

Noble Door Handle and Push-in Letterplate





See page 36











Push-in Letterplate

# PREMIUM Ctainless Cta

## Stainless Steel Door Furniture

Our stainless-steel door furniture is particularly suited to coastal areas with higher salt content in the air. Corrosion-resistant, just like the doors themselves, means minimal upkeep and maximum visual impact.

Door Handle shown in Stainless Steel





Door Knocker and Letterplate both shown in Stainless Steel






PREMIUM

# Limited Edition Door Knockers

Add a touch of character to your door entrance. Each knocker has been handcrafted and finished using high quality materials. So if you're looking for something truly unique, this collection suits all styles and tastes.

Our Bumble Bee and Dragonfly Knockers are only available in Chrome and can only be fitted to certain door styles which are: APAI, APA2, APA3, APCI, APC2, APYI, APY2, APTS0, APTS2, ACDA1, ACDA2, and ACDA3.





See page 39

Bumble Bee Knocker Shown in Chrome



Dragonfly Knocker Shown in Chrome



We have limited stock on these items, please check before your order is placed. Please note there is a one year guarantee on the Limited Edition Door Knockers. Due to the nature of the manufacturing process when making the Limited Edition Range, individual pieces may appear differently to the photos shown above.

102 | APEER | ACCESSORIES MORE THAN A DOOR | 103

# ANTI-VIRAL

# Door Handle



has an antimicrobial surface. Its high level of hygienic safety has been confirmed in independent laboratory and practical tests.

The coating on the handle contains silver ions that prevent the growth of germs.

Our new anti-viral handle 
The silver destroys the cell membrane of the germs and therefore blocks cell respiration and cell ingestion. Cell division stops; the germ dies.

> Independent tests have shown that the ion coating reduces the growth of germs in this way by more than 99% - even with regular cleaning, and it requires no maintenance.



1. High bacterial load on the surface



2. Silver ions destroy the cell membrane of the germ



3. Germ is killed



4. There is a significant reduction in the bacterial load on the surface

You can mix and match your anti-viral handle choices meaning that you can have a different handle on the outside and inside of your door.

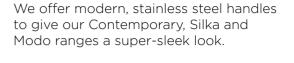
OPTION 1 Bar handle with escutcheon plate on the outside with anti-viral handle with escutcheon on the inside.

OPTION 2 Anti-viral handle with escutcheon on the outside and inside.



**SPTION 2** Outside Inside

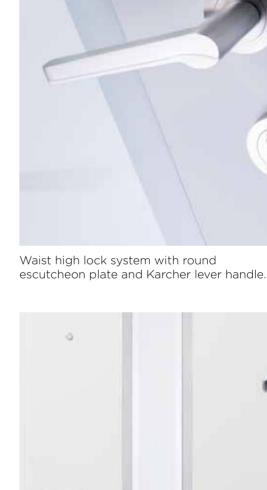
## Contemporary Door Handles





1200mm Bar Handle

Bar Handle



Karcher handle with escutcheon shown on inside.

1800mm Bar Handle

Contemporary handles are only compatible with automatic locks.

## Door Furniture Handles

The solid feel and robust quality of our door furniture reflects the build of the doors themselves. Each piece is covered by a four-year surface finish guarantee.





# Door Furniture Knockers

Urn Knocker Also available with spyhole Contemporary Knocker Scroll Knocker Lionshead Knocker Slimline Knocker Chrome Satin Silver Satin Silver

108 | APEER | ACCESSORIES MORE THAN A DOOR | 109

# Door Furniture Letterplates and Accessories

Letterplates













Escutcheon Plate Shown in stainless steel. Also available in brass.



Finger Pull Shown in stainless steel. Also available in brass.





Apeer 70mm doors are fitted with flag hinges. Colour options available. Butt hinges also available in white, gold, chrome and brown















Spyholes









Apeer 44mm Door Butt Hinge Apeer44 doors are fitted with butt hinges. Colour options available.



### THRESHOLD OPTIONS



MDS70 Threshold (25mm) Shown with ramp Distance from bottom of door leaf to bottom of threshold 18mm

**uPVC Low Frame Threshold**Distance from bottom of door leaf to bottom of threshold 27mm



**uPVC Full Frame Threshold**Distance from bottom of door leaf to bottom of threshold 43mm



### BACKING GLASS OPTIONS

All of the door designs (except RG glass codes) featured throughout the brochure can be backed with a range of obscure glass to suit all requirements for energy efficiency, safety and privacy. This is our standard range but we can offer more styles upon request. Please note there may be an additional charge for non standard obscure glass patterns. There is no choice of backing glass for any of the RG glass code designs shown.



Minste



Flemish




Cotswold



Stippolyte



Contour



Satin

112 | APEER MORE THAN A DOOR | 113

#### MODO DOORS



Kylemore AMD1



Somerton AMD2



Skipsea AMD10

(Glass FT66)



Dilston AMD4 (Glass FT66) (Glass SR30)

Lismore AMD12

(Glass FT66)



Danby AMD6



Howard AMD7 (Glass FT70)



Halton AMD20 (Glass SB26)



Gosford AMD21

### SILKA DOORS

(All shown with Glass design SB27. SB27 clear visible border is 25mm)





SFG5 - With Lines







SFG7 - With Lines



SFG8 - With Lines

MODO FRAMES

Crom AMD8

(Glass FT72)

Now with a choice of chamfered or sculptured frames.

Oakham AMD9

Chamfered frame colours are limited to Black, Anthracite grey, Light grey, Cream or White.

AMD20 & AMD21 are not available in White.

Handle options for Modo doors with a chamfered frame are the same waist high options as Silka.



Cashel AMD11

(Glass FT66)

Chamfered Frame



Sculptured Frame

#### SILKA COLOURS COMBINATIONS

**Outside:** 

Ashton

Anthracite Grey

Inside: Anthracite Grey Anthracite Grey with Lines Light Grev Halo White

Outside: Anthracite Grey with Lines

Inside: Anthracite Grey Anthracite Grey with Lines Light Grev Halo White

**Outside:** Black

Inside: Black Black with Lines Light Grey Halo White

4 Outside: Black with Lines

Inside: Black Black with Lines Light Grev Halo White

114 | APEER MORE THAN A DOOR | 115

#### TRADITIONAL DOORS

Available in Apeer 70mm double rebate (AP) and Apeer 44mm single rebate (MO).

Wardour

(Glass LF545)

APT / MOT



Dunluce APA / MOA



(Glass FT31)



(Glass LF515) APL / MOL



(Glass FT29)



Hanwell (Glass BO500)



Lambton (Glass B07) APS / MOS

The Traditional Collection door styles are available as solid doors with no glass.



Rowton (Glass LF549)



(Glass FT50) APP4 / MOP4



Banwell ACDA1



Witton (Clear Glass)

### CONTEMPORARY DOORS

Only available as Apeer 70mm double rebate.



Mortham APTS0



(Glass RG46) APTS2



Kenmure (Glass SB27) APTS4



Allington (Glass FT45) APTS5



Beetham (Glass RG18) APTS6



Bewley (Glass SB16) APTS10



Clifton (Glass SB20) APTS11



Lulworth (Glass RG56) APTS29



Dalston (Glass SB27) APTS12



**Brodie** (Glass SB18) APTS13



Fraser (Glass RG21) APTS16



Norris (Glass SB27) APTS18



(Glass RG17) APTS19



Linstock (Glass Dia. Lead) APTS21



Wharton (Glass RG62) APTS22



Haddon (Glass SB26) APTS23



Wingfield (Glass FT55) APTS24



Bickleigh (Glass RG23) APTS25



Compton (Glass RG53) APTS26



Lyndford (Glass RG20) APTS28





Walden (Glass SB26) APTS31



Clifden (Glass RG23) APTS32



(Glass SB26) APTS33



Leslie (Glass SB27) APTS34



Calshot (Glass FT43) APTS35



Netley (Glass FT82) APTS36



Croft (Glass FT81) APTS37



# Build your dream door

...and see it on your own house!

Check out our online door builder at apeer.co.uk/doorbuilder

Apeer

New World Woodside Industrial Estate Woodside Road Ballymena, Co. Antrim Northern Ireland BT42 4HX T: 0345 672 9333 sales@apeer.co.uk T: 048 2563 2200 (ROI) #morethanadoor









Apeer is a registered brand of New World Developments Ltd. New World reserves the right to make alterations to any of the featured products without prior notice. November 2020